

Corporate Update and Forthcoming Milestones

Company Webcast July 20th, 2023

FREDRIK BRAG
CEO AND FOUNDER



Disclaimer



- The information provided in this presentation pertaining to Median Technologies SA. ("Median" or the "Company"), its business assets, strategy and operations is for general informational purposes only and is not a formal offer to sell or a solicitation of an offer to buy any securities, options, futures, or other derivatives related to securities in any jurisdiction and its content is not prescribed by securities laws. Information contained in this presentation should not be relied upon as advice to buy or sell or hold such securities or as an offer to sell such securities. This presentation does not take into account nor does it provide any tax, legal or investment advice or opinion regarding the specific investment objectives or financial situation of any person. While the information in this presentation is believed to be accurate and reliable, Median and its agents, advisors, directors, officers, employees and shareholders make no representation or warranties, expressed or implied, as to the accuracy of such information and Median expressly disclaims any and all liability that may be based on such information or errors or omissions thereof. Median reserves the right to amend or replace the information contained herein, in part or entirely, at any time, and undertakes no obligation to provide the recipient with access to the amended information or to notify the recipient thereof.
- Neither Median nor any of Median's representatives shall have any liability whatsoever, under contract, tort, trust or otherwise, to you or any person resulting from the use of the information in this presentation by you or any of your representatives or for omissions from the information in this presentation. Additionally, the Company undertakes no obligation to comment on the expectations of, or statements made by, third parties in respect of the matters discussed in this presentation.
- This presentation is intended only for persons who (i) have professional experience in matters relating to investments within the meaning of "investment professionals" as defined, (ii) to whom an invitation or inducement to engage in investment activity in connection with the issuance or sale of securities may be lawfully communicated to or caused to be communicated to (all such persons together being referred to as "Qualified Persons"). This presentation is intended for Qualified Persons only and cannot be given to persons who are not Qualified Persons. Any investment or investment activity to which this presentation refers is permitted for Qualified Persons only and will be denied to any other person.
- Certain information in this presentation and oral statements made in any meeting are forward-looking and relate to Median and its anticipated financial position, business strategy, events and courses of action. Words or phrases such as "anticipate," "objective," "may," "will," "might," "should," "could," "can," "intend," "expect," "believe," "estimate," "predict," "potential," "plan," "is designed to" or similar expressions suggest future outcomes. Forward-looking statements and financial projections include, among other things, statements about: our expectations regarding our expenses, sales and operations; our future customer concentration; our anticipated cash needs, our estimates regarding our capital requirements, our need for additional financing; our ability to anticipate the future needs of our customers; our plans for future products and enhancements of existing product or services; our future growth strategy and growth rate; our future intellectual property; and our anticipated trends and challenges in the markets in which we operate. Forward-looking statements and financial projections are based on the opinions and estimates of management at the date the statements are made and are subject to a variety of risks and uncertainties and other factors that could cause actual events or results to differ materially from those anticipated in the forward-looking statements and financial projections. Although we believe that the expectations reflected in the forward-looking statements and financial projections are reasonable, there can be no assurance that such expectations will prove to be correct. We cannot guarantee future results, level of activity, performance or achievements and financial projections.
- By their nature, forward-looking statements and financial projections involve numerous assumptions, known and unknown risks and uncertainties, both general and specific, that contribute to the possibility that the predictions, forecasts, projections and other forward-looking information will not occur, which may cause the Company's actual performance and financial results in future periods to differ materially from any estimates or projections of future performance or results expressed or implied by such forward-looking statements and financial projections. Important factors that could cause actual results to differ materially from expectations include, but are not limited to: business, economic and capital market conditions; the heavily regulated industry in which the Company carries on business; current or future laws or regulations and new interpretations of existing laws or regulations; legal and regulatory requirements; market conditions and the demand and pricing for our products; our relationships with our customers, developers and business partners; our ability to successfully define, design and release new products in a timely manner that meet our customers' needs; our ability to attract, retain and motivate qualified personnel; competition; technology failures; failure of counterparties to perform their contractual obligations; systems, networks, telecommunications or service disruptions or failures or cyber-attack; ability to obtain additional financing on reasonable terms or at all; our ability to manage risks inherent in foreign operations; litigation costs and outcomes; our ability to manage our growth. Readers are cautioned that this list of factors should not be construed as exhaustive.
- The forward-looking statements and financial projections contained in this presentation are expressly qualified by this cautionary statement. Except as required by law, we undertake no obligation to update or revise publicly any forward-looking statements, whether as a result of new information, future events or otherwise, after the date on which the statements are made or to reflect the occurrence of unanticipated events. Readers are cautioned not to place undue reliance on forward-looking statements or financial projections. Prospective investors should not construe the contents of this presentation as legal, tax, investment or other advice. All prospective investors should make their own inquiries and consult their own advisors as to legal, tax, investment, and related matters concerning an investment in the securities of the Company.



Early diagnosis saves lives

We are helping conquer cancer and fibrotic diseases by extracting powerful clinical insights from patients' medical images

Our people	230+ highly qualified professionals in the US, Europe and China, 25+ nationalities
Our growth	Powered by proprietary AI, computer vision and signal processing technologies, strong KOL connections, and medical, scientific, technology partnerships.
iBiopsy	With iBiopsy ®, our Al-powered imaging platform for the development of Software as Medical Device, we help clinicians to diagnose patients earlier. We intend to launch our iBiopsy® Lung Cancer Screening SaMD in the US in 2024.
iCRO Imaging Lab	Our iCRO imaging solutions and advanced Imaging Lab offer help our 80+ biopharma clients drive their oncology clinical studies toward successful approval, using Al-driven image insights.

July 13, 2023: Successful Capital Increase



- €11.6 million capital increase subscribed by 25+ European institutional shareholders, and a tranche of retail investors, at a price of €4.70 per share.
- Agreement finalized for a €10 million convertible bonds issue at a fixed interest rate and with a fixed conversion price of €6.458, to be subscribed by longterm shareholder Celestial Successor Fund, LP.
- Subject to certain conditions, Median may draw the second tranche of the loan granted by the EIB for a further €10 million.

Company's financing outlook extended until 2025

2023 & Beyond: Transformative Developments



Al Screening is about to transform lung cancer patient care pathway

- In the US, LDCT lung cancer screening has been reimbursed since 2015 by CMS and 14.5M are now eligible for imaging LCS
- EU countries have announced the launch of LCS programs in the coming years.
 European eligible population is 20M+
- A new CPT reimbursement code of \$650 for quantitative CT tissue characterization is active
- The Lung Cancer Screening TAM is \$10-20bn for the US & EU and could double with Asia

Al imaging is changing the game for the pharma industry

- Pharma companies are operating a stage shift to treat early-stage disease to increase chance of success
- Al Imaging is revolutionizing drug development through:
 - Cancer detection & characterization
 - Molecular status prediction
 - Response predictions / Companion diagnostics



iCRO

Adding more value to oncology clinical trials & drug development programs

Q + 1 0 1 5 >

We provide our global biopharma customers:

- With key data on patient response from phases I to III,
- With Imaging Lab services, driving drug development success with transformative AI insights.

Confirmation of the iCRO Business Recovery in Q2, 2023



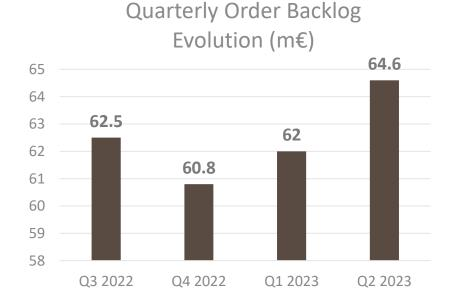
As of June 30, 2023 (unaudited figures)

Q2 2023 revenue at €5.8 million

Nota: company revenue comes from the iCRO activity, as iBiopsy® doesn't generate revenue at this stage (R&D)

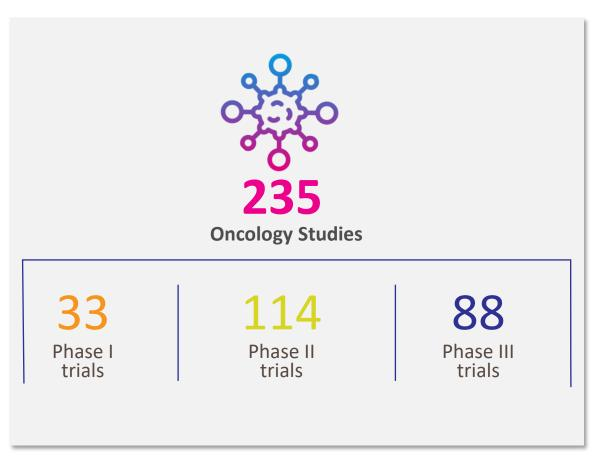
Order backlog at €64.6 million





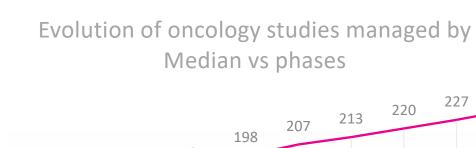
Phase II & III Trials Continue to Drive the iCRO Momentum

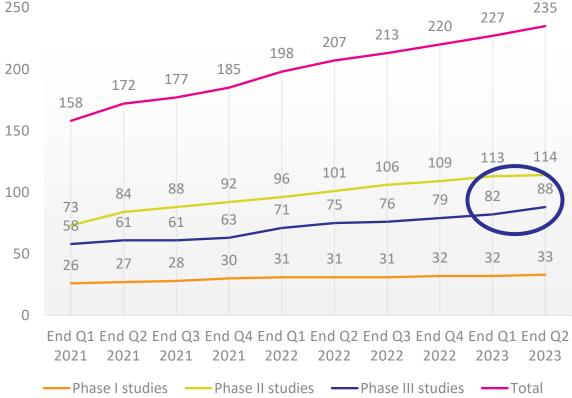




As of June 30, 2023

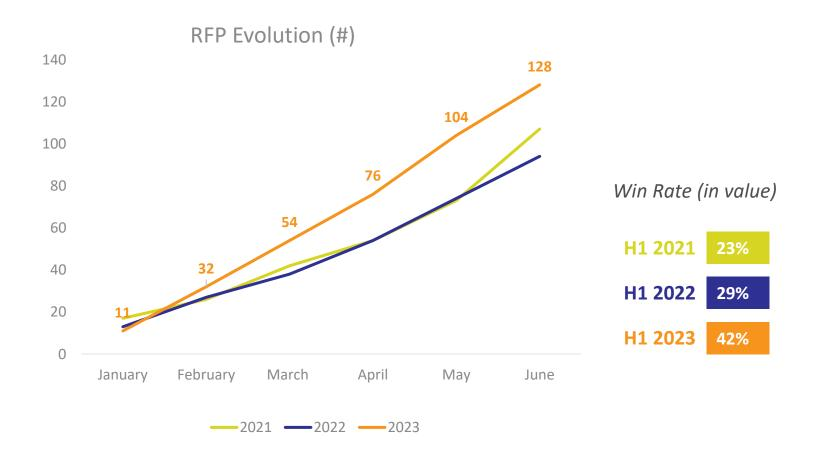
Cumulative contracted and less than 12-month awarded studies, since the beginning of the iCRO activity, and until June 30, 2023





iCRO Business Momentum

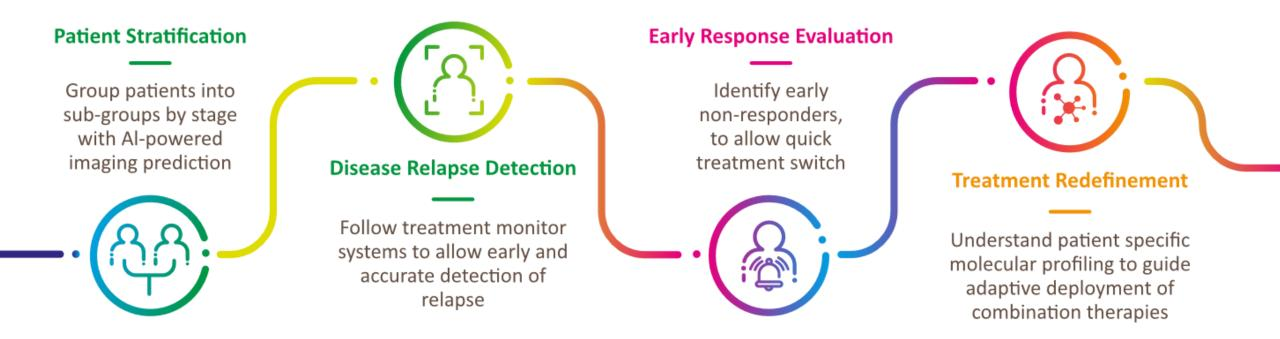
RFP Number and Win Rate Evolution





Median Intends to Capitalize on AI Penetration in Drug Development to Complete Value Enhancing Partnerships





iCRO: Strategy and Key Plans for 2023



1

Continue to scale & grow the core business

2

Become preferred partner with additional large pharma companies

3

Strike Imaging Lab deals with Top Pharma Companies, based on an Artificial Intelligence offer



iBiopsy®

Shifting the Early Diagnostic Paradigm with Artificial Intelligence

We are developing the next generation AI/ML tech-based Software as Medical Device (SaMD) to help:

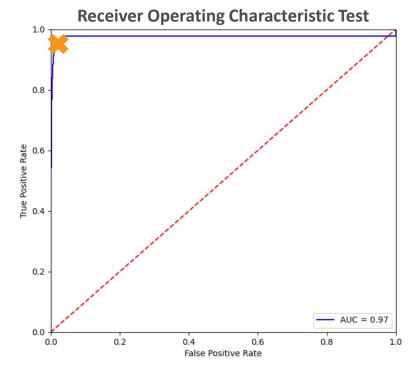
- Detect, diagnose & monitor early-stage lung and liver cancer patients
- Detect, diagnose & monitor early-stage NAFLD/NASH patients

Continuous Improvements of iBiopsy® Performance Results



LCS CADe/CADx SaMD performance results

	March 2022	February 2023
Data source	NLST data	LIDC_IDRI and NLST data
Data set	Total Cohort: 1,760 patients (16,789 Nodules)	Total Cohort: 9,863 patients (195,943 nodules)
Results at nodule level	AUC = 0.976 Max Youden Index Operating Point:	AUC = 0.974 Max Youden Index Operating Point (**):
	Sensitivity = 94.7% Specificity = 93.3%	Sensitivity = 96.5% Specificity = 97.2%



Results presented at the European Congress of Radiology, March 1-5, 2023

Vienna, Austria

iBiopsy® LCS CADe/CADx SaMD Pivotal Validation Plan (1/2)



A two-study approach

Standalone Performance Study (MT-LCS-002)

- 4-6 Centers, ≥294 cancer, ≥521 benign
- Objectives:
 - Assess software's standalone performance in characterizing positive and negative patients.
 - Assess system's standalone performance in detecting and characterizing malignant/suspicious nodules.

Cohort: 4-6 Centers in EU and the US ≥294 cancer, ≥521 benign

Reference Standard Generation

 Radiologist Identified nodules: localization, segmentation, status (benign/malignant)

iBiopsy® Software Image Analysis

Automated analysis via AI CADe/x
 Finding detection, localization
 segmentation and malignancy score.
 Report suspicious/malignant findings.

Statistical Analysis

Compared AI output- report based on suspicious and malignant findings - to the Radiologist Reference Standard.

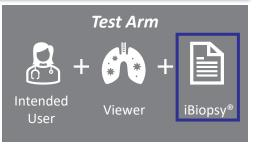
"How good is iBiopsy®"

Multi-Reader Multi-Case Study (MT-LCS-004)

- 360 total patients, 4-6 centers: 120 cancer, 240 benign
- 16 readers analyze each case with and without iBiopsy® Software
- Objectives:
 - > Demonstrate that iBiopsy® improves clinician performance in analyzing LDCT lung screening scans, reducing FPs and unnecessary follow-up procedures.

360 Patients, 16 Readers





Statistical Analysis

Compare Readers performance in evaluating and managing the patient with vs without the iBiopsy® report support.

"How much better is the clinician with iBiopsy®"

iBiopsy® LCS CADe/CADx SaMD Pivotal Validation Plan (2/2)



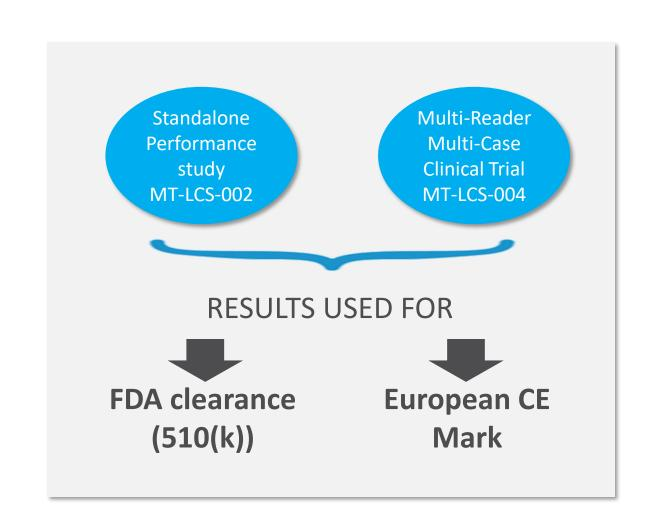
Onboarding of all academic sites involved in the pivotal validation plan

US-based academic clinical sites:

- The University of Texas MD Anderson Cancer Center, Houston, TX, USA,
- Hospital of the University of Pennsylvania (Penn Medicine), Philadelphia, PA, USA,
- Baptist Memorial Health Care and Baptist Clinical Research Institute, based in Memphis, TN, USA.

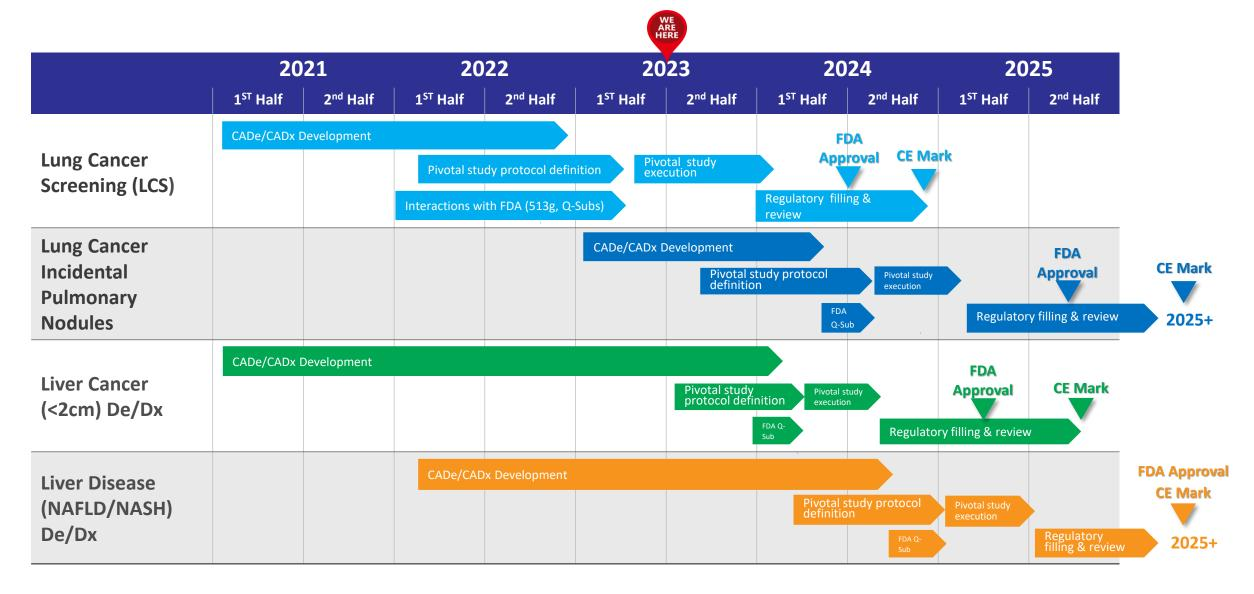
Europe-based academic clinical sites:

- Clínica Universidad de Navarra, Departments of Respiratory Medicine and Radiology, Pamplona and Madrid, Spain,
- Instituto de Investigación Sanitaria de la Fundación Jiménez Díaz (IIS-FJD), Madrid, Spain.



Several Major Value Inflection Points Are Coming for iBiopsy®





The US Lung Cancer Screening Market Is Significant and Ready to Drive iBiopsy® Future Growth



- iBiopsy® LCS SaMD addressable market is significant and well defined:
 - LDCT Lung Cancer Screening has been recommended by the US Preventive Task Force since 2013, and is reimbursed by CMS since 2015,
 - In 2021, the eligible population, in the US, for LDCT LCS increased from 8.1 to 14.5M people.
- iBiopsy® LCS SaMD could be eligible for US CMS reimbursement of AI-based SaMD:
 - Reimbursement CPT codes allow a national payment for medical procedures performed using FDA-cleared AI-based Software as Medical Devices,
 - Specific CPT III codes for \$650 have been created, for the reimbursement of AI imaging solutions for quantitative CT tissue characterization (0721T/0722T), effective since July 1, 2022.

iBiopsy® LCS SaMD Strategy and Key Plans for 2023



Execute iBiopsy® LCS SaMD pivotal studies


File iBiopsy® LCS
SaMD with FDA
(510(k))

Develop a strategic partnership with a major market player for iBiopsy® LCS SaMD distribution

Take-Home Messages



- iCRO business recovery expected to continue over the second half of 2023
- iBiopsy® Lung Cancer Screening SaMD on track for US marketing authorization in 2024.
- Dense upcoming newsflow with major value creation milestones.
- Company financing outlook confirmed for 2025.



Our Core Values

Leading innovation with purpose

Combine the spirit of innovation with our passion and conviction to help cure cancer and other debilitating diseases.

Committing to quality in all we do

Be dedicated to quality in everything we do. Quality begins with us and we are committed to it.

Supporting our customers in achieving their goals

Listen to the needs of our customers and help make their goals our goals through our innovation, imaging expertise, superior services, and quality solutions.

Putting the patient first

There is a person at the other end of the images we analyze who is counting on us to do everything we can to help make them healthier.

Follow Us





mediantechnologies.com



twitter.com/MEDIANTechno



in linkedin.com/company/median-technologies



youtube.com/user/MEDIANTechnologies